

Local Results Analysis

A summary of the local results of the national Neighbourhood Alert annual member survey October 2023

NORTH YORKSHIRE

15,197 (1,05 million) Recipients

Emails sent to registered members in the North Yorkshire area (3,125 interacted)

3,017 (108,690) Respondents

Answered at least one question (all questions non

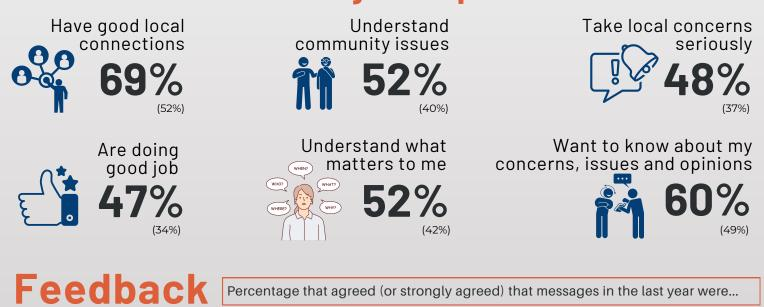
northyorkshire community messaging

Response rate

9% (10.3%)

(Note: All figures shown in brackets represent the equivalent national figure). Reach Registered members, database size, message sharing and total potential reach in North Yorkshire (7.6)**Every message** Potential force-wide +9,522 8,375 shared (on average) with audience reach 167,213 **Data base growth Contactable registered** people members across all in the last year people partners (Oct 2023)

I feel that my local police...





Impact



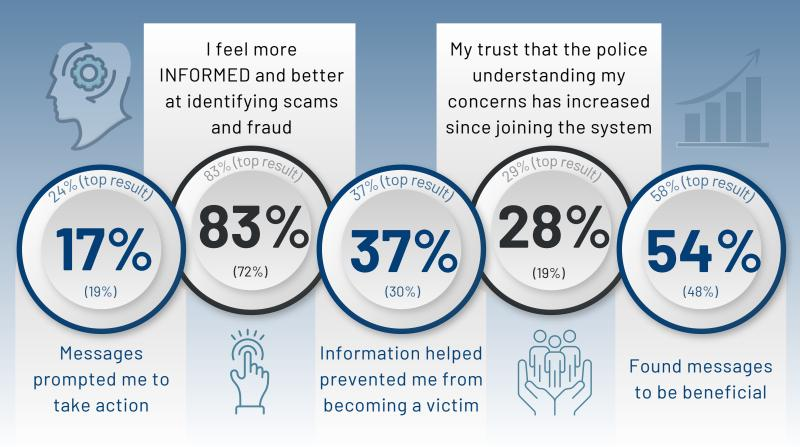
Relevant



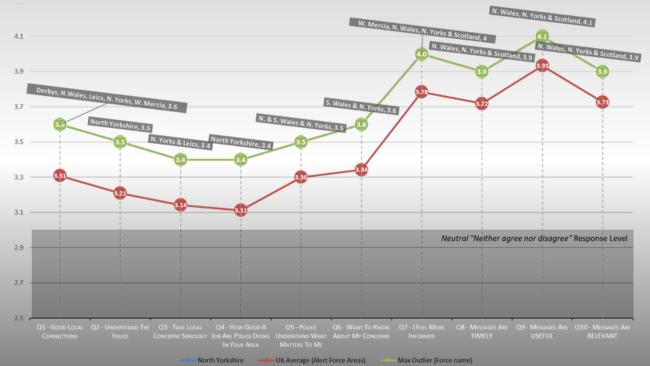




Evaluating the effect of the messages received over the last 12 months



Likert Scale Question Rankings



Not Social Media

Percentage of members in your area that do NOT follow North Yorkshire police on social media

(inc. Facebook, Instagram, Nextdoor, X or WhatsApp)

X (Twitter) 237 **63%** (63%)

Comparison with social media reach and trust



A Social Media Springboard



NEW.

Whatsapp 1,383 Whatsapp 1,393 Whatsa

1,652 Channels used by registered respondents

Linkedin Instagram

n 🏄



Potential force-wide social media groups & accounts (if all members did the same)

2,361.1



Appetite for local, relevant information



Top key information members want to see on Local Pages:

Summary of What police what people Local NPT in my area are messages members have been saying are and contact the main sent to my information concerns in area the area 55% (57%)

1381 respondents in your area said a local area page would be useful to them